

# STUDENT ASSESSMENTS FOR TEACHER AND PRINCIPAL EVALUATION


## **PUBLICLY AVAILABLE SERVICES SUMMARY**



PLEASE PROVIDE AN OVERVIEW OF THE ASSESSMENT FOR LEAS. (3 PAGES MAX) PLEASE INCLUDE:		
A DESCRIPTION OF THE ASSESSMENT;		
A DESCRIPTION OF HOW THE ASSESSMENT IS ADMINISTERED;		
↑ JEST BIOTIUM OE HOIM COORES ARE REPORTED (INICITIBE LIMING TO CAMPOSE REPORTED AS A TENEDED TO		
<u>"</u>		
T,		
γ		
A DESCRIPTION OF HOW THE ASSESSMENT PROVIDER SUPPORTS IMPLEMENTATION OF THE ASSESSMENT,		
INCLUDING ANY TECHNICAL ASSISTANCE.		
The Greenburgh-Graham Union Free School District Local Assessments are a K-12 performance-based		
system. The GGUFSD Local Assessments incorporate the appropriate NYS Standards for each course and		
is Nextically aligned according to learning progressions that appropriate two standards for each course and		



thoughtfully created IEP goals and objectives. The assessments are designed collaboratively by our










#### **APPLICANT CERTIFICATION FORM**

Please read each of the items below and check the corresponding box to ensure the fulfillment of the technical criteria.

PLEASE SUBMIT ONE "FORM G" FOR EACH APPLICANT


The Applicant makes the following assurances:



some ated, by the Congright Owner Accordment Banks and the accordant being proposed and. where . the co-applicant LEA: 4. Signature of Authorized Representative 2. Name of Authorized Representative (PLEASE PRINT/TYPE) 5. Date Signed 3. Title of Authorized Representative (PLEASE PRINT/TYPE)

NYSED.	PEO: Tarchar and Principal Sympton Sarvice Regulder—Conservation Control 2010 201	
<b>700</b> 7		
<b>l</b> ,		
L	ì	
Na	i 	
* <b>A</b>		
	i	
* * * * * * * * * * * * * * * * * * *	4	

#### Appendix C: Definitions of Growth Models<sup>6</sup>



gain score model quantifies changes in student scores on a particular assessment. For example, if a test produces scores on a 100-point scale, and a student received a score of 70 at time 1, and 80 at time 2, then the gain score would be 10 points. That gain is conceptualized as:

$$Gain = X_2 - X_1$$

where  $X_2$  represents that score at time 2, and  $X_1$  represents the score at time 1. The underlying assumption, of course, is that the scores are on the same scale, to make the difference meaningful. This

distribution of scores of "academic peers" his/her score falls. For example, a student with an SGP of 60 performed better than 60% of his/her hypothetical peers predicted to have similar test score histories. Many students may receive an SGP of 60, but that does not mean that the change in the performance of



7/11/11/11/2 7/8881 - 1/1/18

### **Appendix A: New York State Learning Standards**

The New York State Learning Standards are adopted by the New York State Board of Regents for educational purposes including assessment, curriculum, and professional learning.

For the purposes of th	is RFO. Annlicants must demonstrate that the ass	cocement is aligned with the Now
1		1 •
4		
. <u>H</u>	l <u> </u>	